

5300S SERIES
STATIC 3 HOUR LABEL FIRE DAMPER
VERTICAL MOUNT

**MODEL 53AVS • TYPE A** 





 UL 555 & CAN/ULC-S112 Classified Static Fire Damper, 3 Hr. Label (File # R25565).

- NFPA 80, 90A & 101 compliant.
- NBC and IBC building codes compliant.

### STANDARD CONSTRUCTION

**DEPTH:** 4 1/4" (108).

FRAME: Roll formed 20 Ga. galvanized steel with hemmed edge.

BLADES: Roll formed 22 Ga. galvanized steel.

Interlocking curtain type blades.

**FUSIBLE LINK:** 165°F (74 C).

# DUCT OPENING TOP BLADE RIVETED TO FRAME 1 2 3


MODEL 53AVS (VERTICAL MOUNT)

### FIRE DAMPER COMPONENTS

- 1. Blade
- 2. Fusible Link Assembly
- 3. Link Strap
- 4. Frame

### OPTIONAL CONSTRUCTION

- Factory supplied Sleeve 22, 20, 18 or 16 Ga.
- \*Sleeve length required
- Round Transitions (See Model 53CRVS)
- Access Door factory mounted in a common sleeve to ensure compliance with UL installation requirements
- 212°F (100 C) Fusible Link
- 1 ½" x 1 ½" mounting angles





### **MAINTENANCE RECOMMENDATIONS:**

NFPA 80 advises that fire dampers be inspected and tested 1 year after installation, then every 4 years minimum (6 years for hospitals). More frequent inspections may be required due to system use and air conditions, or applicable local codes.

## NOTES:

Dampers are furnished approximately  $\frac{1}{4}$ " (6) smaller than the given duct dimensions.

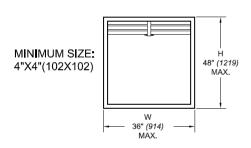
These static dampers are UL//ULC approved for use in HVAC systems where the fans automatically shut down in the event of a fire alarm. 3 hr. labeled fire dampers are suitable for use in fire separations with a fire resistance rating of 4 hours or less.

Fire dampers must be installed in accordance with manufacturer's instructions. Refer to Alumavent installation instructions for details.

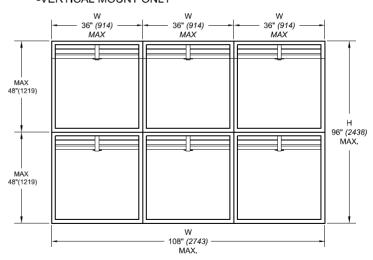
Dimensions are shown in inches (mm).



# SINGLE SECTION DAMPER -VERTICAL MOUNT ONLY



# MULTIPLE SECTION DAMPER -VERTICAL MOUNT ONLY



REF.#	QTY.	DUCT WIDTH (W)	DUCT HEIGHT (H)	MOUNT (V only)	ACCESSORIES
				V	
				V	
				V	
				V	
				V	
				V	

\*DAMPER WILL BE MANUFACTURED APPROXIMATELY 1/4" (6) SMALLER THAN GIVEN DUCT DIMENSIONS.

PROJECT NAME:	ENGINEER:
CONTRACTOR:	SUBMITTAL DATE:

Dimensions are shown in inches (mm).

Information shown herein is subject to change without notice or obligation.

6/2017